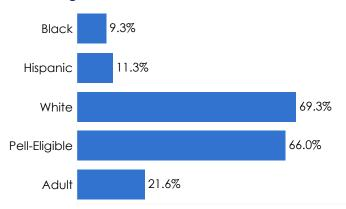




#### **Top 3 Counties Enrolled**

Rutherford	691
Coffee	156
Franklin	137

#### Total Undergraduate Headcount: 5,640



#### **Key Takeaways**

1

Motlow State Community College had the lowest first-to-second-year retention of Black students for the entering cohort of 2021 of any Tennessee public community college (27.8 percent).

2

Motlow State Community College had the third highest rate of 24 credits accumulated in the first year for the entering cohort of 2021 across all Tennessee public community colleges (53.4 percent).

3

Motlow State Community College had the highest three-year graduation rate of the entering cohort of 2016 of any Tennessee public community college (35.0 percent).

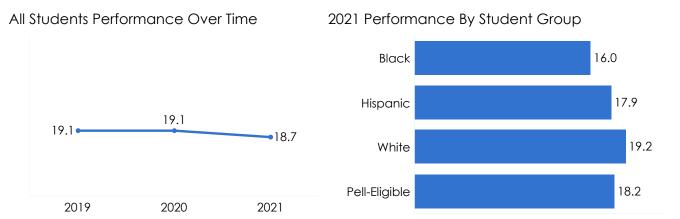
4

Motlow State Community College had the lowest growth in the three-year graduation rate of any Tennessee public community college (0.8 points).

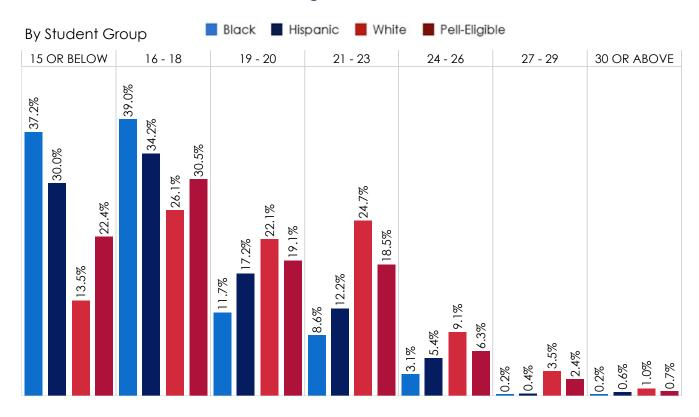


## **Preparation Measures**

### **Average ACT Of Entering Students**



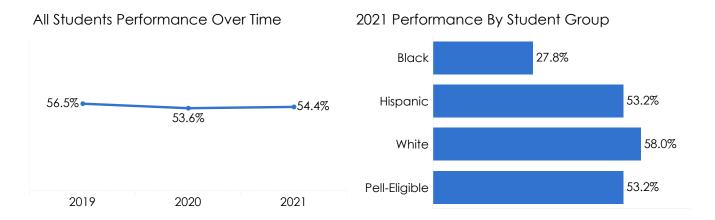
### **ACT Score Distribution Of Entering Students**



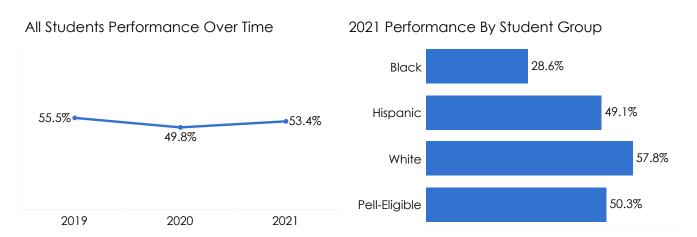


### Persistence Measures

#### First-To-Second Year Retention Rate



#### Rate Of Students Earning At Least 24 Credits In Year One



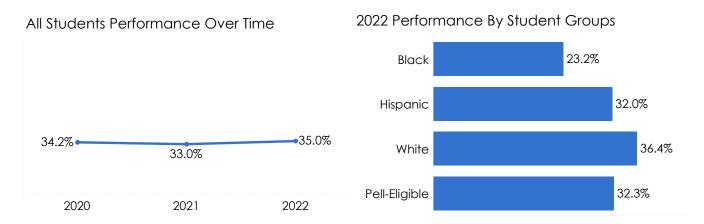
### **Top Transfers To Four-Year Institutions**

Total Transfers: 457	
Middle Tennessee State University	69.1%
Tennessee Technological University	18.6%
University of Tennessee-Chattanooga	3.3%



#### Success Measures

#### **Three-Year Completion Rate**



### Annual Wage One, Three, and Five Years After Completion

