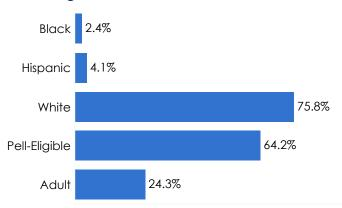




#### **Top 3 Counties Enrolled**

Anderson	159
Knox	156
Roane	152

#### Total Undergraduate Headcount: 4,704



#### **Key Takeaways**

- 1
- Roane State Community College had the highest rate of 24 credits accumulated in the first year for the entering cohort of 2021 of any Tennessee public community college (57.7 percent).
- 2
- Roane State Community College had the third highest first-to-second-year retention rate for the entering cohort of 2021 across all Tennessee public community colleges (59.0 percent).
- 3
- In 2020, Roane State Community College had the second greatest drop in the first-to-second-year retention rate across all Tennessee public community colleges (4.4 points).
- 4

Roane State Community College had the highest three-year graduation rate of Black students in the entering cohort of 2016 of any Tennessee public community college (30.3 percent).



## **Preparation Measures**

2019

### **Average ACT Of Entering Students**

All Students Performance Over Time

2021 Performance By Student Group

Black

Hispanic

19.8

19.4

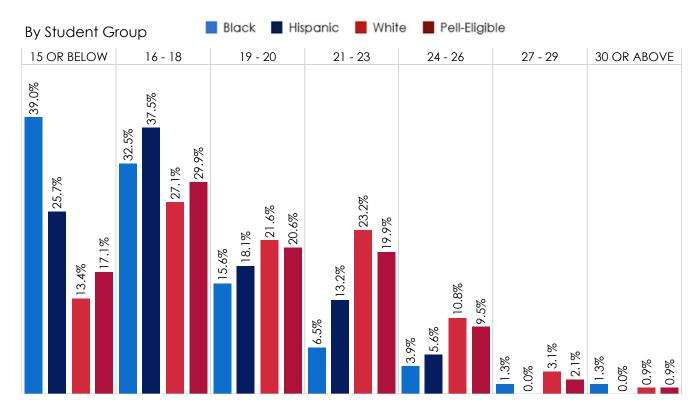
Pell-Eligible

18.5

2021

## **ACT Score Distribution Of Entering Students**

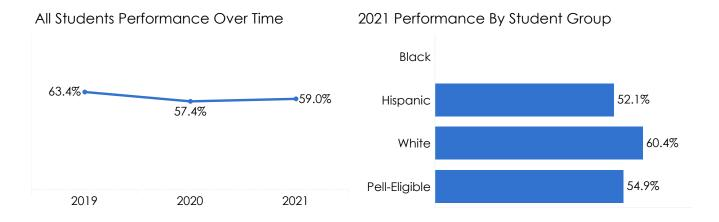
2020



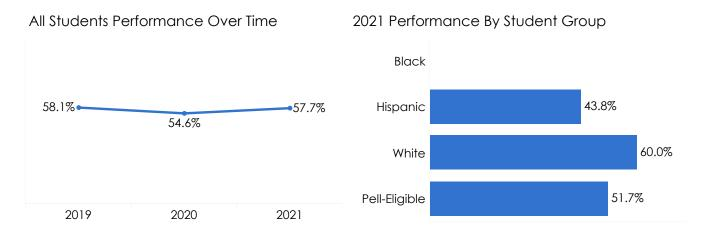


### Persistence Measures

#### First-To-Second Year Retention Rate



### Rate Of Students Earning At Least 24 Credits In Year One



## **Top Transfers To Four-Year Institutions**

Tennessee Technological University	52.5%
University of Tennessee-Knoxville	19.5%
East Tennessee State University	14.5%

Total Transfers: 221



### Success Measures

### **Three-Year Completion Rate**

All Students Performance Over Time

2022 Performance By Student Groups

Black

Hispanic

NA

27.0%

28.2%

Pell-Eligible

27.1%

### Annual Wage One, Three, and Five Years After Completion

