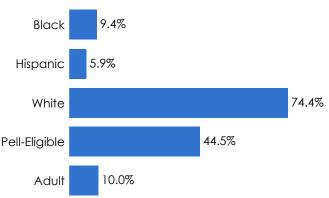




Total Undergraduate Headcount: 9,867



Top 3 Counties Enrolled

Hamilton	500
Williamson	189
Shelby	165

Key Takeaways

- The University of Tennessee, Chattanooga had the greatest decline in the first-to-second-year retention rate of Pell-eligible students of any Tennessee public four-year institution (8.5 points).
- The University of Tennessee, Chattanooga had the highest growth in the six-year graduation rate of Hispanic students of any Tennessee public four-year institution (8.5 points).
- The University of Tennessee, Chattanooga had the third highest six-year graduation rate for the entering cohort of 2016 across all Tennessee public four-year institutions (66.0 percent).
- The University of Tennessee, Chattanooga had the second lowest median annual wage one year post-graduation for students in the class of 2021 across all Tennessee public four-year institutions (\$40,800).

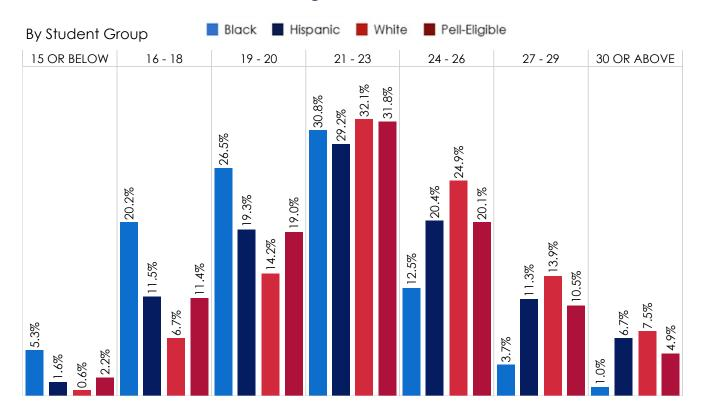


Preparation Measures

Average ACT Of Entering Students

All Students Performance Over Time 2021 Performance By Student Group 19.5 Black 23.2 21.9 Hispanic 23.4 22.8 23.2 White 21.9 Pell-Eligible 2019 2020 2021

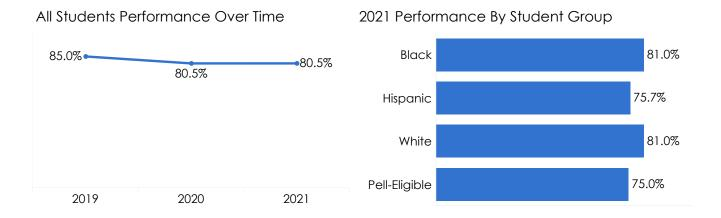
ACT Score Distribution Of Entering Students



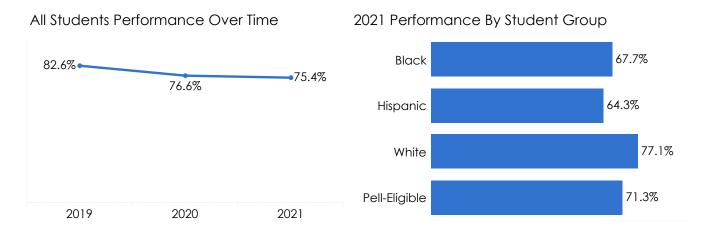


Persistence Measures

First-To-Second Year Retention Rate



Rate Of Students Earning At Least 24 Credits In Year One



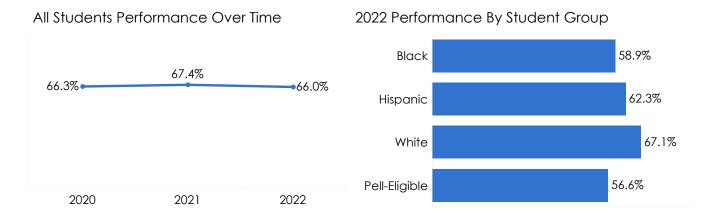
Top Transfers From Community Colleges

Total Transfers: 429	
Chattanooga State	52.2%
Cleveland State	15.6%
Columbia State	6.8%



Success Measures

Six-Year Completion Rate



Annual Wage One, Three, and Five Years After Completion

