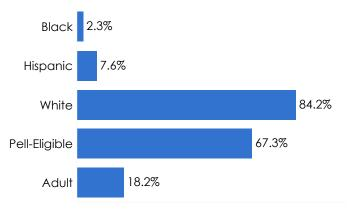




Total Undergraduate Headcount: 5,486



Top 3 Counties Enrolled

| Hamblen | 246 |
|---------|-----|
| Sevier | 208 |
| Greene | 177 |

Key Takeaways

Walters State Community College had the highest rate of 24 credits accumulated in the first year for Black students in the entering cohort of 2021 of any Tennessee public community college (44.0 percent).

Walters State Community College had the highest growth in Black students' rate of 24 credits accumulated in the first year of any Tennessee public community college (13.2 points).

Walters State Community College had the second highest first-to-second-year retention rate of Black students in the entering cohort of 2021 across all Tennessee public community colleges (48.0 percent).



3

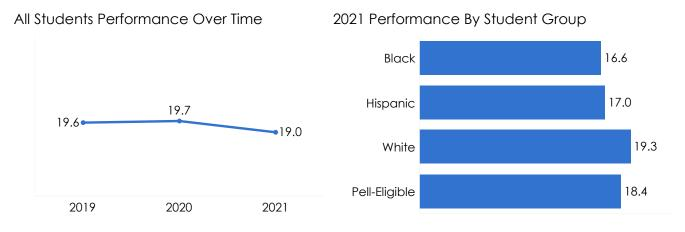
Z

Walters State Community College had the third highest median annual wage five years post-graduation for students in the class of 2017 across all Tennessee public community colleges (\$47,050).

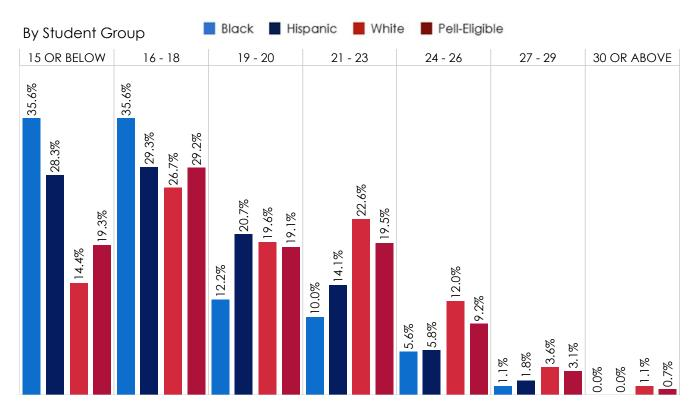


Preparation Measures

Average ACT Of Entering Students



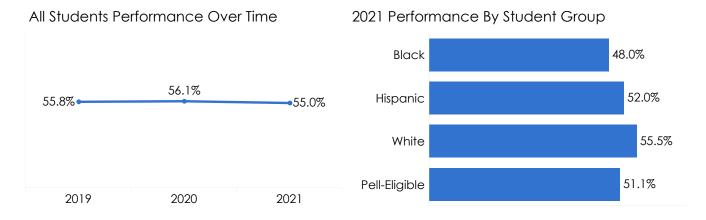
ACT Score Distribution Of Entering Students



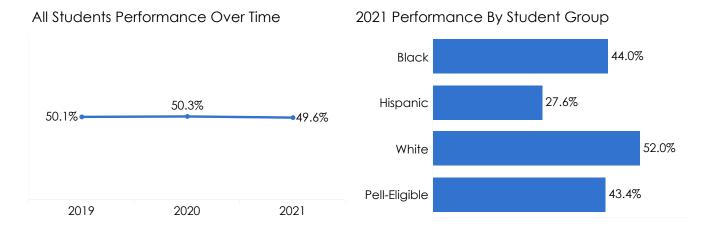


Persistence Measures

First-To-Second Year Retention Rate



Rate Of Students Earning At Least 24 Credits In Year One



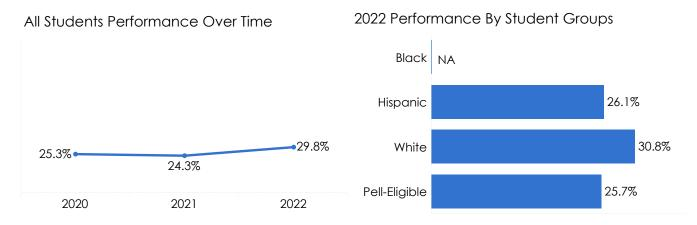
Top Transfers To Four-Year Institutions

| Total Transfers: 296 | |
|-----------------------------------|-------|
| East Tennessee State University | 59.8% |
| University of Tennessee-Knoxville | 24.3% |
| Middle Tennessee State University | 5.4% |



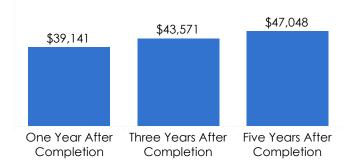
Success Measures

Three-Year Completion Rate



Annual Wage One, Three, and Five Years After Completion

All Students Performance Over Time



Student Groups Five Years After Completion

