

Number of Public Institutions: 44

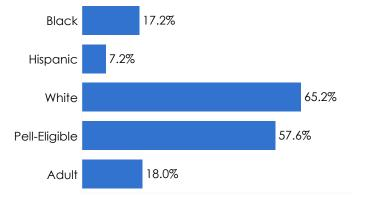
TN Colleges of Applied Technology: 22 Community Colleges: 13 Four-Year Institutions: 9

Kentucky

Carolina

Carolina





Key Takeaways

1)

© Mapbox © OSM

178,745 students were enrolled full-time in Tennessee's public postsecondary systems in Fall 2022.

2

The rate of Tennessee Promise applicants melting over the summer increased across all student groups from 2019-20 to 2021-22.

The first-to-second-year retention rate at Tennessee public community colleges and public universities has increased for White students, but decreased for Black, Hispanic, and Pell-eligible students.



3

Five years after graduating, the median annual wage for Black students is around 12 percent less than the median annual wage for White or Hispanic graduates.



17.8

19.7

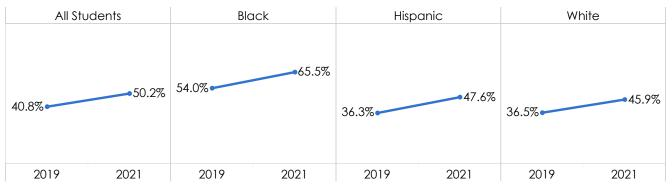
19.8

22.3

Preparation Measures

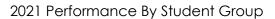
Summer Melt

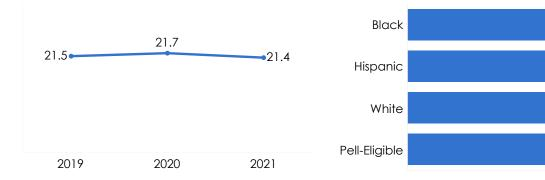
Performance Over Time By Student Group



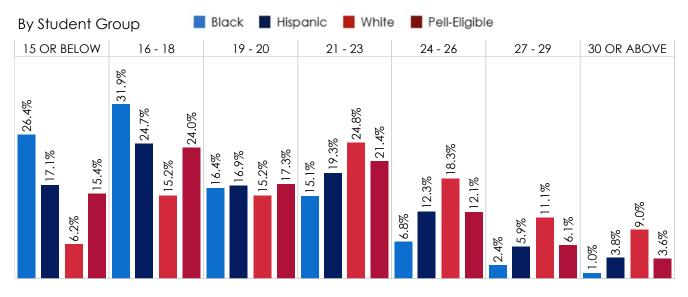
Average ACT Of Entering Students

All Students Performance Over Time





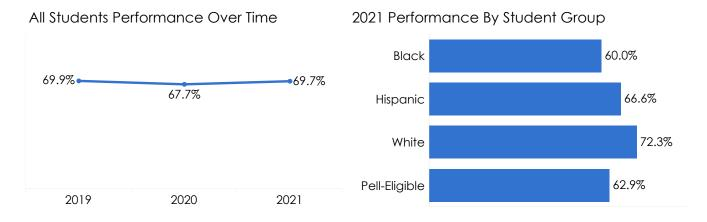
ACT Score Distribution Of Entering Students



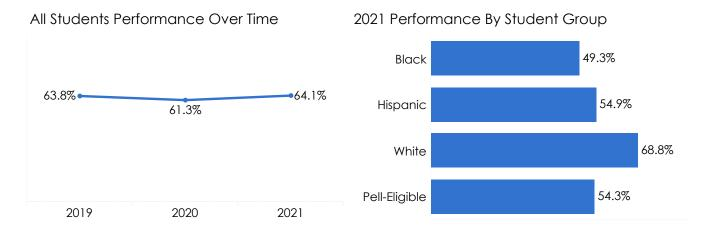


Persistence Measures

First-To-Second Year Retention Rate



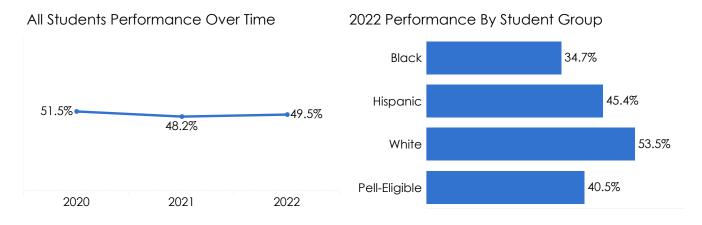
Rate Of Students Earning At Least 24 Credits In Year One



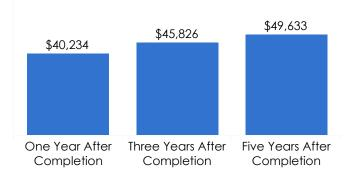


Success Measures

Six-Year Completion Rate



Annual Wage One, Three, and Five Years After Completion



All Students Performance Over Time

Student Groups Five Years After Completion

