# Chattanooga State Community College

#### **Institution Type**

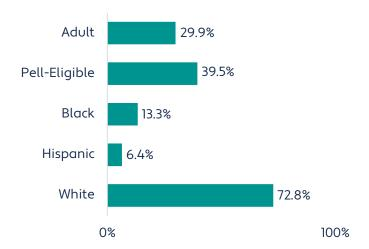
TBR Community College

### **Top 3 Counties Enrolled**

Hamilton County: 59.9% (1,007) Rhea County: 5.9% (100) Bradley County: 4.7% (79)



#### Total Undergraduate Headcount: 8,148



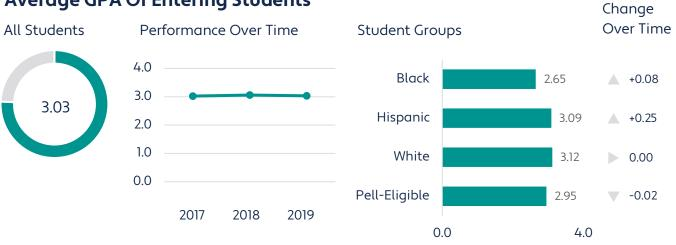
## Key Takeaways

- 1 Chattanooga State served the largest number of Black and Hispanic students of any community college in East Tennessee.
- (2) Chattanooga State had the lowest percentage of Hispanic students earning 24 or more credits in year one of any community college.
- 3 Chattanooga State had double the average decline in overall persistence of students at any community college.
- (4) Chattanooga State had the lowest Black student completion rate of any community college.

#### Chattanooga State Community College

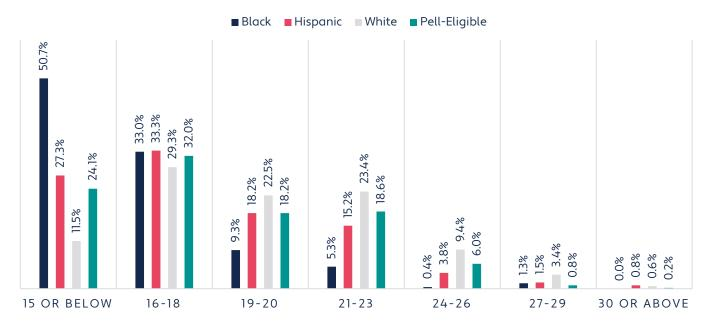
## Preparation Measures

## **Average GPA Of Entering Students**



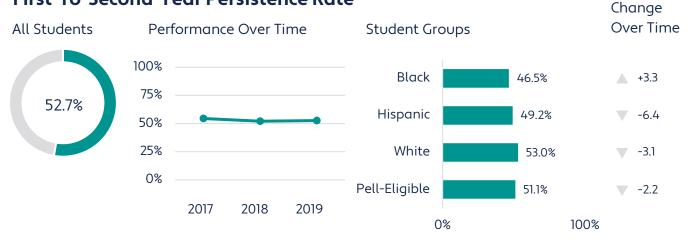
### **ACT Score Distribution Of Entering Students**

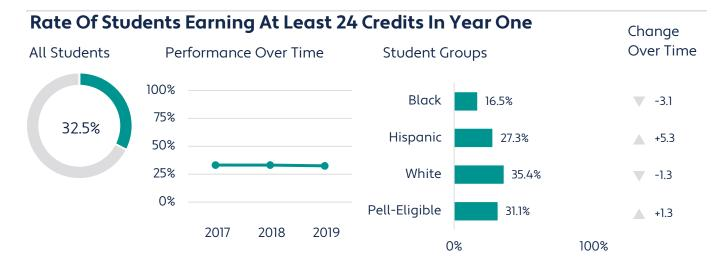
**Student Groups** 



## Persistence Measures

#### First-To-Second-Year Persistence Rate





Chattanooga State had the lowest percentage of Hispanic students earning 24 or more credits in year one of any community college.

### **Top Transfers To Four-Year Institutions**

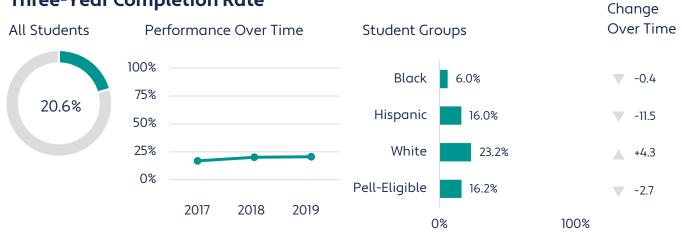
Total Transfers: 180

- University of Tennessee, Chattanooga: 70.3% (147)
- Tennessee Technological University: 8.1% (17)
- Middle Tennessee State University: 7.7% (16)

#### Chattanooga State Community College

### Success Measures

## **Three-Year Completion Rate**



Chattanooga State had the lowest Black student completion rate of any community college.

