
Northeast State Community College

Institution Type

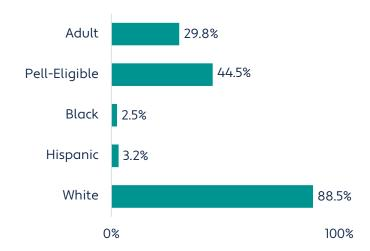
TBR Community College

Top 3 Counties Enrolled

Sullivan County: 42% (846) Washington County: 13.8% (217) Carter County: 8.9% (140)



Total Undergraduate Headcount: 6,100



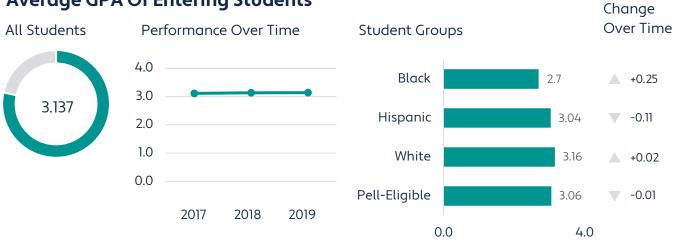
Key Takeaways

- (1) Northeast State served the lowest percentage of Hispanic students of any community college.
- 2 Northeast State had the largest decline in Black student persistence of any community college.
- 3 Northeast State had the largest decline in Pell-eligible student persistence of any community college.
- 4 Northeast State had the second largest growth in Hispanic student completion of any community college.

Northeast State Community College

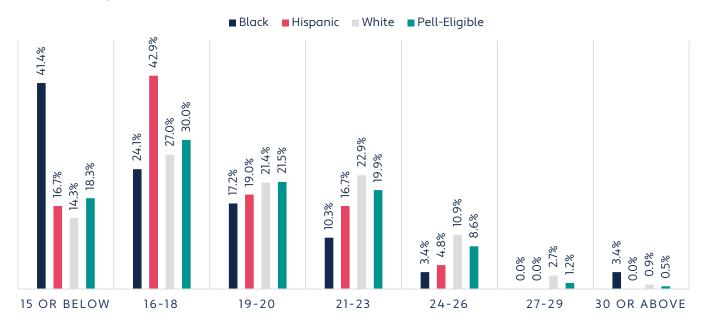
Preparation Measures

Average GPA Of Entering Students

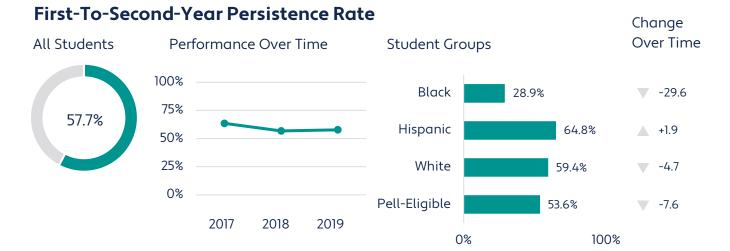


ACT Score Distribution Of Entering Students

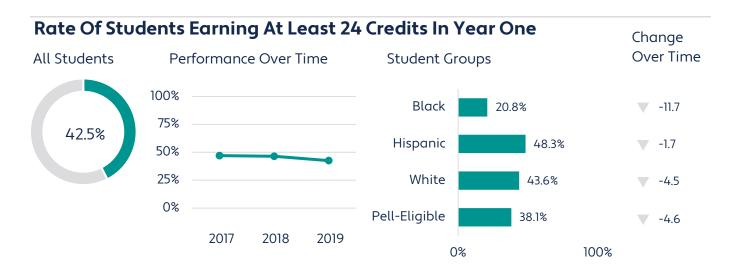
Student Groups



Persistence Measures



Northeast State had the largest decline in Pell-eligible student persistence of any community college.



Top Transfers To Four-Year Institutions

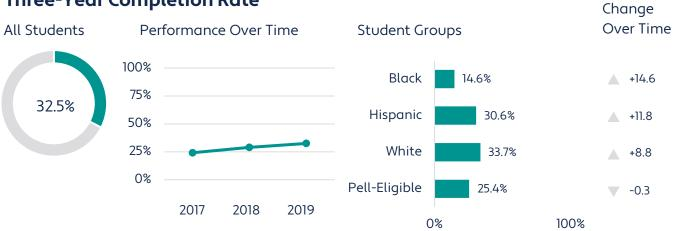
Total Transfers: 182

- East Tennessee State University: 86.3% (164)
- University of Tennessee, Knoxville: 5.8% (11)
- Tennessee Technological University: 3.7% (7)

Northeast State Community College

Success Measures

Three-Year Completion Rate



7 Northeast State had the second largest growth in Hispanic student completion of any community college.

