Institution Type

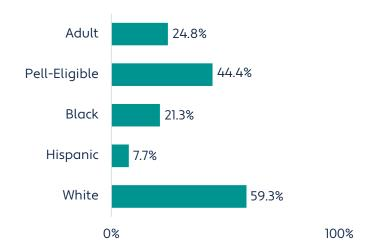
Four-Year University

Top 3 Counties Enrolled

Montgomery County: 42.3% (704) Shelby County: 5.7% (95) Davidson County: 5.5% (92)



Total Undergraduate Headcount: 10,033



Key Takeaways

- (1) Austin Peay served the highest percentage of Hispanic students of any four-year institution.
- 2 Austin Peay had the lowest Hispanic student persistence rate of any four-year institution.
- 3 Austin Peay had the largest decline in Pell-eligible student persistence of any four-year institution.
- 4 Austin Peay had above average growth in completion for Black students and Pell-eligible students.

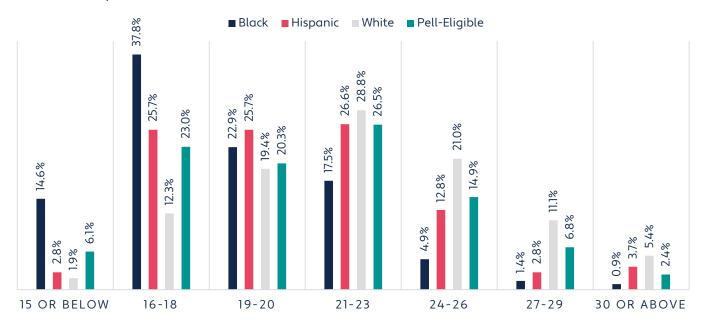
Preparation Measures

Average GPA Of Entering Students

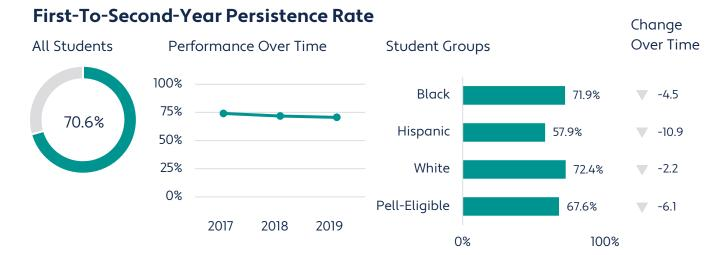


ACT Score Distribution Of Entering Students

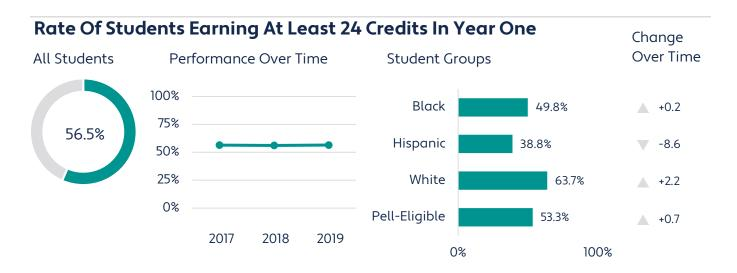
Student Groups



Persistence Measures



Austin Peay had the largest decline in Pell-eligible student persistence of any four-year institution.

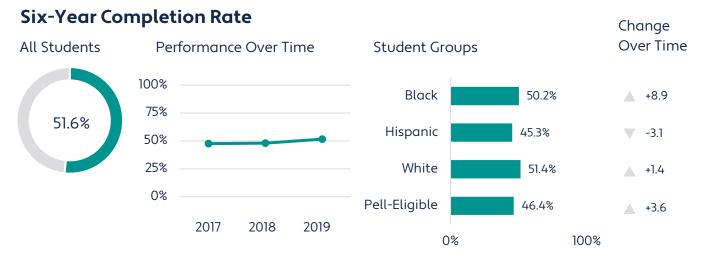


Top Transfers From Community Colleges

Total Transfers: 88

- Nashville State Community College: 39% (46)
- Volunteer State Community College: 29.7% (35)
- Jackson State Community College: 5.9% (7)

Success Measures



Austin Peay had above average growth in completion for Black students and Pelleligible students.

