East Tennessee State University


Institution Type

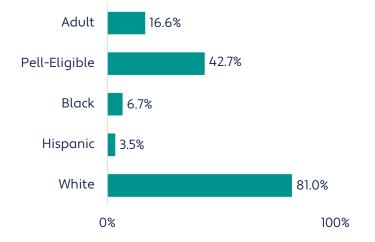
Total Undergraduate Headcount: 11,219

Four-Year University

Top 3 Counties Enrolled

Washington County: 15.2% (257) Sullivan County: 14.5% (245) Knox County: 6.6% (112)





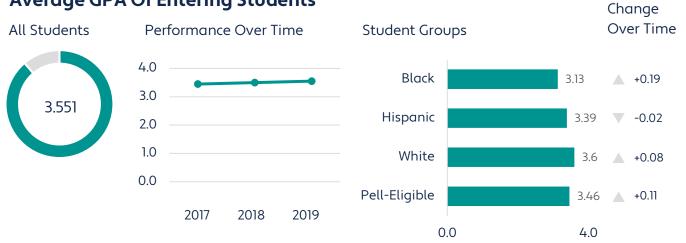
Key Takeaways

- 1 ETSU served the largest percentage of Pell-eligible students of any four-year institution in East Tennessee.
- (2) ETSU had the largest growth in Black student persistence of any four-year institution.
- (3) ETSU had above average retention growth for Hispanic students and Pell-eligible students.
- 4 ETSU had the highest growth in Black student and Pell-eligible student completion of any fouryear institution in East Tennessee.

East Tennessee State University

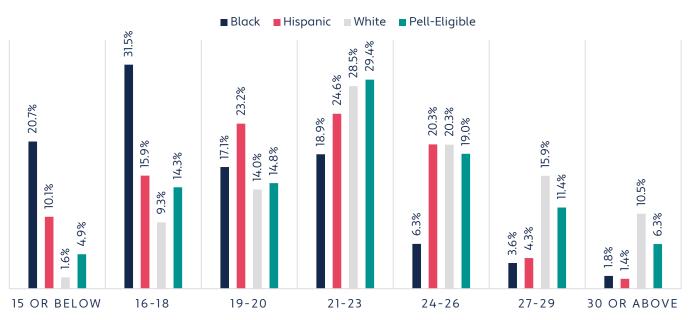
Preparation Measures

Average GPA Of Entering Students



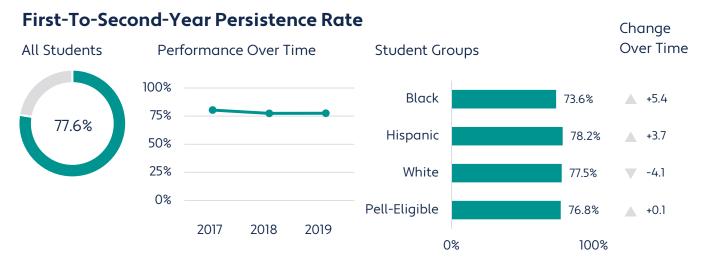
ACT Score Distribution Of Entering Students

Student Groups

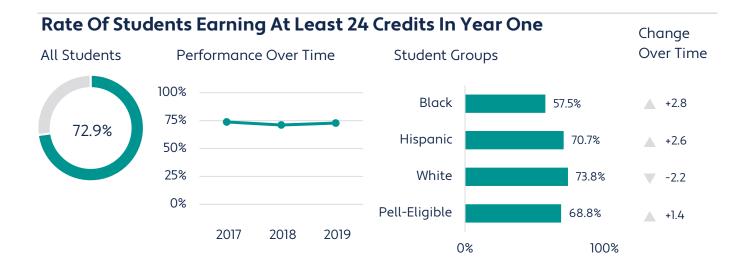


East Tennessee State University

Persistence Measures



 ${\mathfrak P}$ ETSU had the largest growth in Black student persistence of any four-year institution.



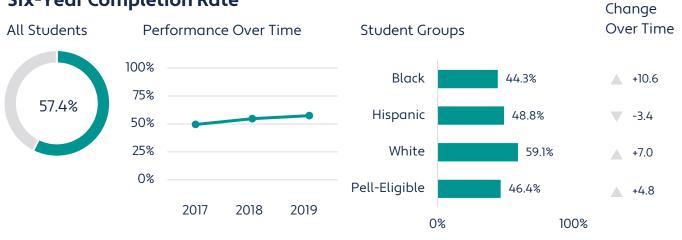
Top Transfers From Community Colleges

Total Transfers: 340

- Northeast State Community College: 40.9% (164)
- Walters State Community College: 34.2% (137)
- Pellissippi State Community College: 9.7% (39)

Success Measures

Six-Year Completion Rate



ETSU had the highest growth in Black student and Pell-eligible student completion of any four-year institution in East Tennessee.

