#### Institution Type

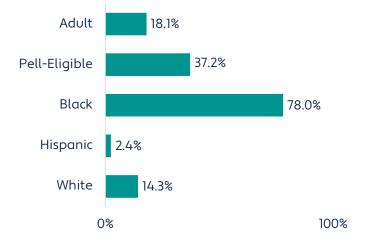
#### Total Undergraduate Headcount: 5,911

Four-Year University

#### **Top 3 Counties Enrolled**

Shelby County: 15% (191) Davidson County: 12.7% (162) Hamilton County: 2.1% (27)



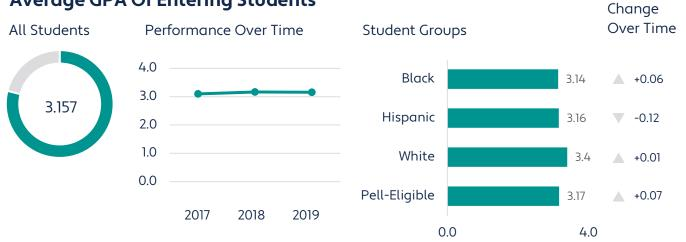


## Key Takeaways

- 1 TSU entering students were less likely to be academically prepared by the K-12 system upon enrollment than entering students at any other four-year institution.
- (2) TSU had the highest growth in Pell-eligible student persistence of any four-year institution.
- **3** TSU had the lowest Black student and Pell-eligible student completion rate of any four-year institution.
- (4) TSU had the highest growth in Hispanic student completion of any four-year institution.

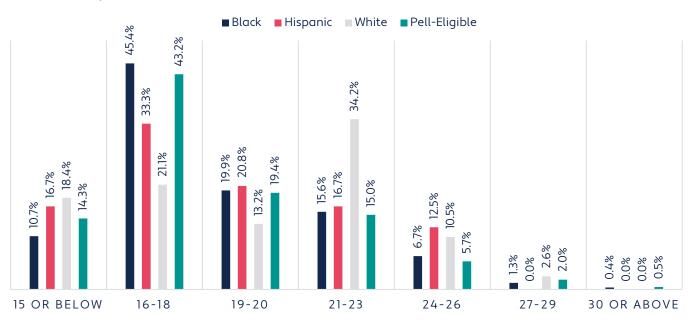
## **Preparation Measures**

#### **Average GPA Of Entering Students**

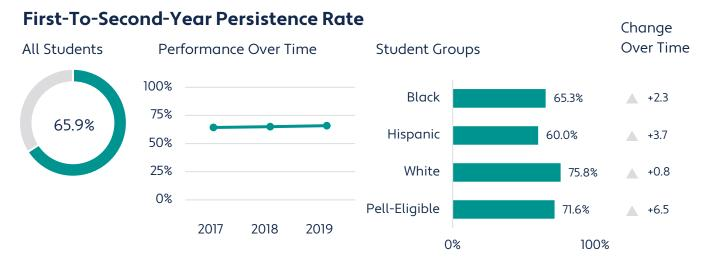


### **ACT Score Distribution Of Entering Students**

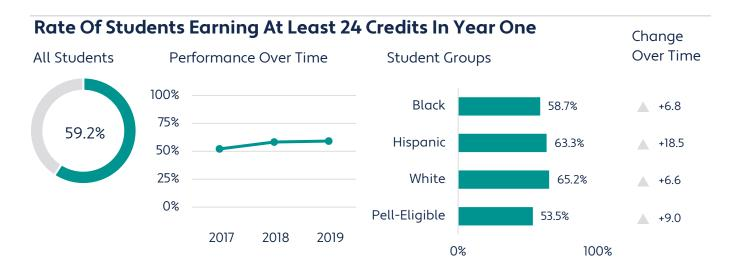
Student Groups



## Persistence Measures



TSU had the highest growth in Pell-eligible student persistence of any four-year institution.



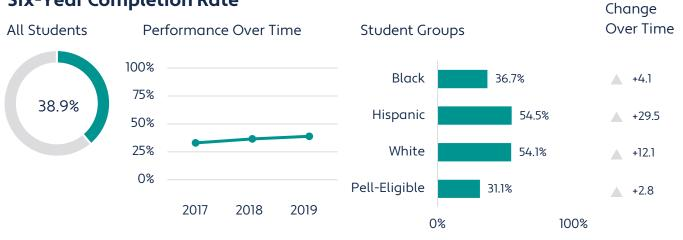
### **Top Transfers From Community Colleges**

#### Total Transfers: 67

- Nashville State Community College: 37.5% (36)
- Volunteer State Community College: 19.8% (19)
- Southwest Tennessee Community College: 12.5% (12)

## Success Measures

### **Six-Year Completion Rate**



 ${\mathfrak P}$  TSU had the highest growth in Hispanic student completion of any four-year institution.

