Tennessee Technological University

Institution Type

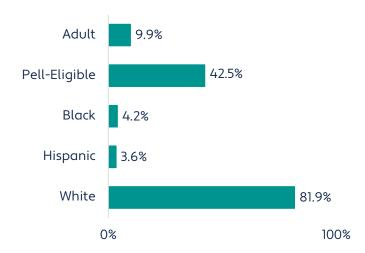
Four-Year University

Top 3 Counties Enrolled

Putnam County: 12.8% (214) Wilson County: 6.9% (115) Davidson County: 5.2% (87)



Total Undergraduate Headcount: 8,997



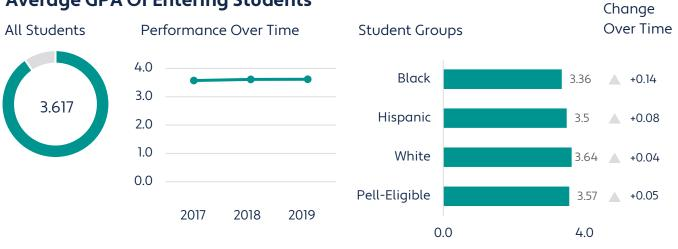
Key Takeaways

- (1) Tennessee Tech served the lowest percentage of Black students of any four-year institution.
- 2 Tennessee Tech had the second highest overall persistence rate of any four-year institution.
- 3 Tennessee Tech had the largest decline in Hispanic student persistence of any four-year institution.
- (4) Tennessee Tech had the third highest completion rate of any four-year institution.

Tennessee Technological University

Preparation Measures

Average GPA Of Entering Students

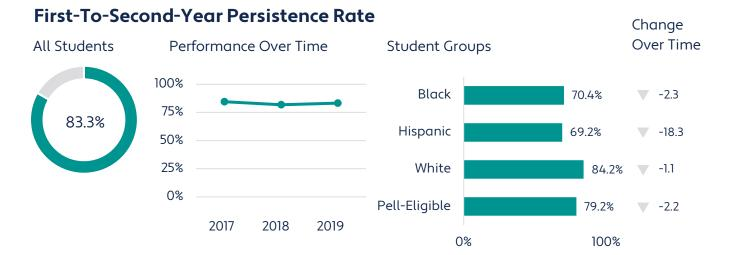


ACT Score Distribution Of Entering Students

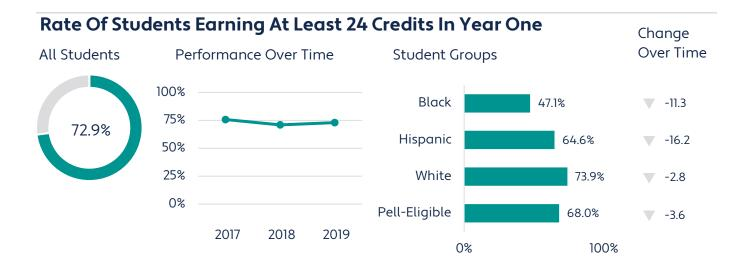
Student Groups



Persistence Measures



Tennessee Tech had the second highest overall persistence rate of any four-year institution.



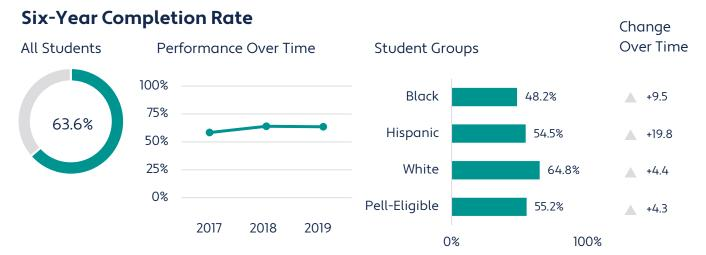
Top Transfers From Community Colleges

Total Transfers: 208

- Roane State Community College: 31.8% (104)
- Motlow State Community College: 19% (62)
- Volunteer State Community College: 12.8% (42)

Tennessee Technological University

Success Measures



Tennessee Tech had the third highest completion rate of any four-year institution.

