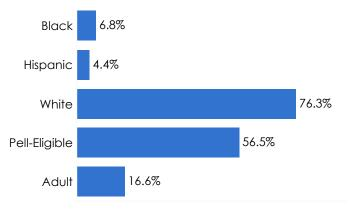




Total Undergraduate Headcount: 10,613



Top 3 Counties Enrolled

Washington	263
Sullivan	257
Knox	147

Key Takeaways

East Tennessee State University had the greatest decline in the first-to-second-year retention rate of any Tennessee public four-year institution (5.5 points).

East Tennessee State University had the highest growth in the six-year graduation rate of Black students of any Tennessee public four-year institution (6.2 points).

East Tennessee State University had the highest growth in the six-year graduation rate of any Tennessee public four-year institution (2.5 points).

4

3

I

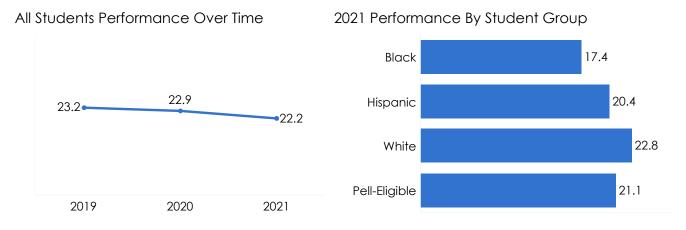
2

East Tennessee State University had the second highest median annual wage one year post-graduation for Black students in the class of 2021 across all Tennessee public four-year institutions (\$42,250).

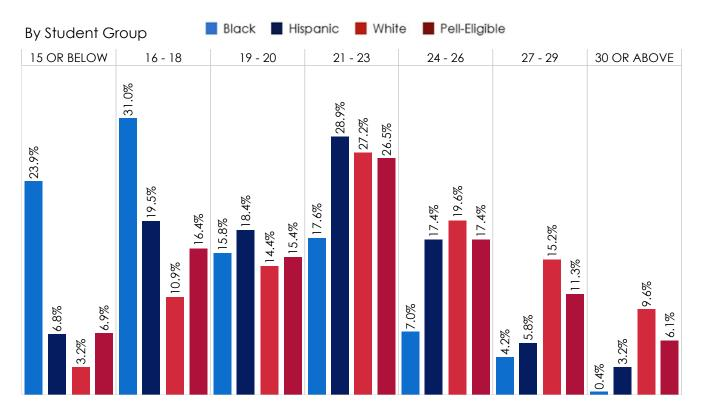


Preparation Measures

Average ACT Of Entering Students



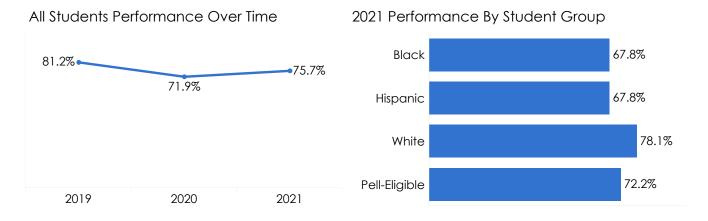
ACT Score Distribution Of Entering Students



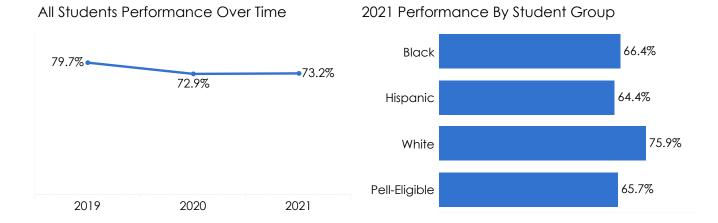


Persistence Measures

First-To-Second Year Retention Rate



Rate Of Students Earning At Least 24 Credits In Year One



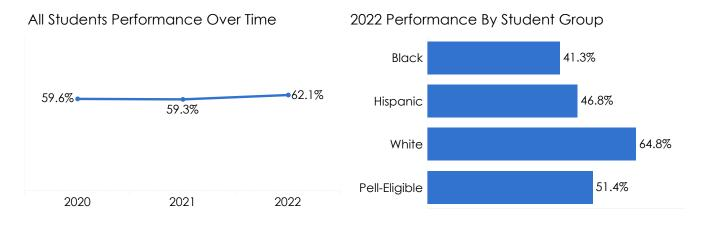
Top Transfers From Community Colleges

Total Transfers: 610	
Northeast State	51.6%
Walters State	29.0%
Pellissippi State	6.9%

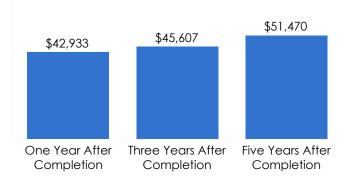


Success Measures

Six-Year Completion Rate



Annual Wage One, Three, and Five Years After Completion



All Students Performance Over Time

Student Groups Five Years After Completion

