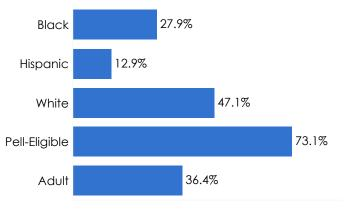




Total Undergraduate Headcount: 6,725



Top 3 Counties Enrolled

Davidson	785
Montgomery	189
Dickson	68

Key Takeaways

In Fall 2022, Nashville State Community College enrolled the highest percentages of Hispanic students and adult students of any Tennessee public community college (12.9 percent, 36.4 percent).

Nashville State Community College had the lowest first-to-second-year retention rate for the entering cohort of 2021 of any Tennessee public community college (44.9 percent).

Nashville State Community College had the lowest rate of 24 credits accumulated in the first year for the entering cohort of 2021 of any Tennessee public community college (32.7 percent).

4

3

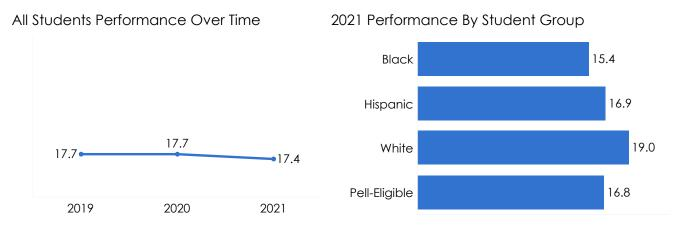
2

Nashville State Community College had the third highest median annual wage three years post-graduation for Black students in the class of 2016 across all Tennessee public community colleges (\$41,790).

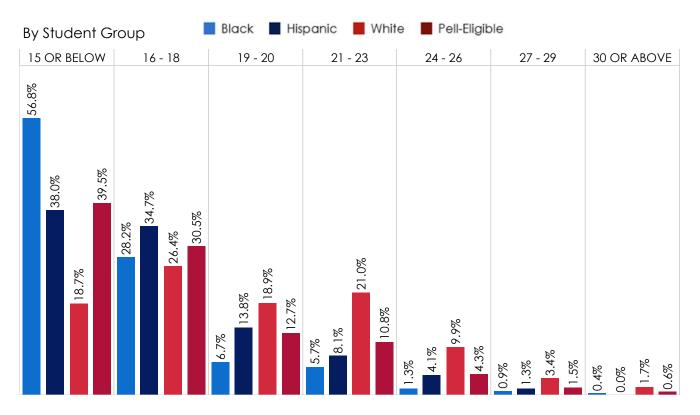


Preparation Measures

Average ACT Of Entering Students



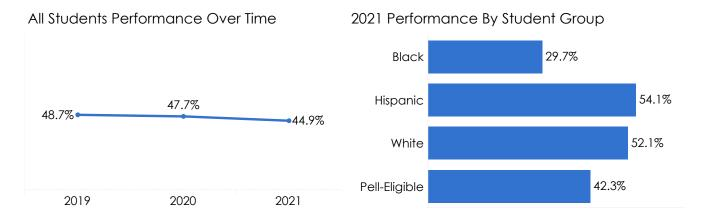
ACT Score Distribution Of Entering Students



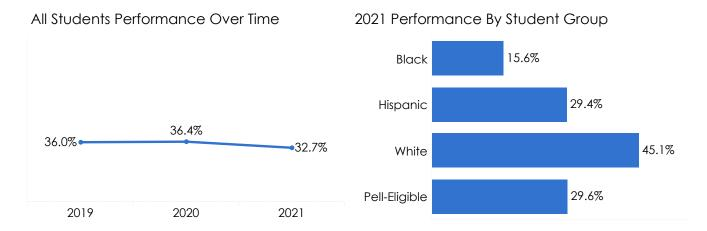


Persistence Measures

First-To-Second Year Retention Rate



Rate Of Students Earning At Least 24 Credits In Year One



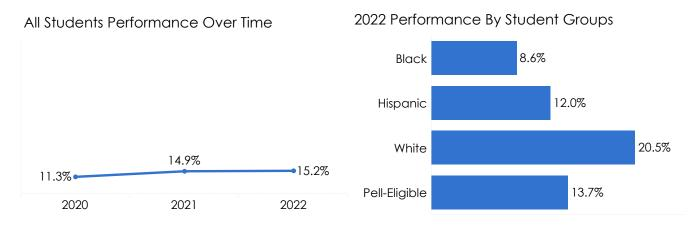
Top Transfers To Four-Year Institutions

Total Transfers: 269	
Middle Tennessee State University	33.8%
Austin Peay State University	25.3%
Tennessee State University	17.8%

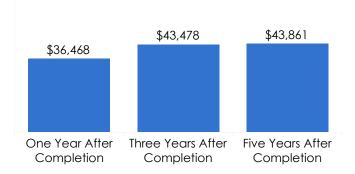


Success Measures

Three-Year Completion Rate



Annual Wage One, Three, and Five Years After Completion



All Students Performance Over Time

Student Groups Five Years After Completion

