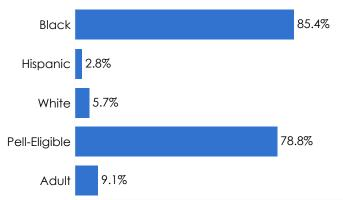




Total Undergraduate Headcount: 7,719

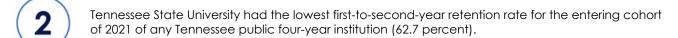


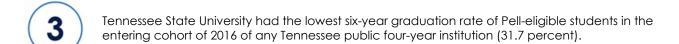
Top 3 Counties Enrolled

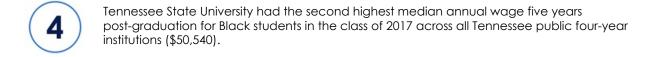
Shelby	771
Davidson	223
Hamilton	103

Key Takeaways









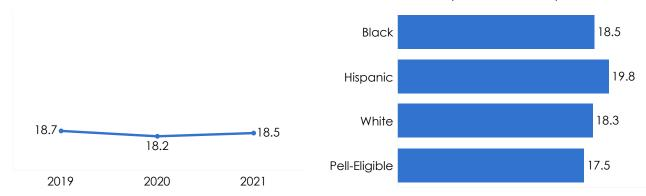


Preparation Measures

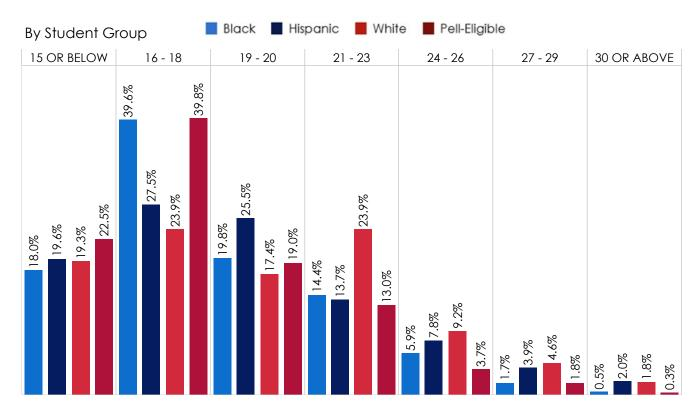
Average ACT Of Entering Students

All Students Performance Over Time

2021 Performance By Student Group



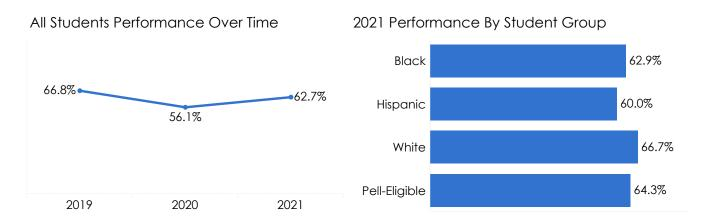
ACT Score Distribution Of Entering Students



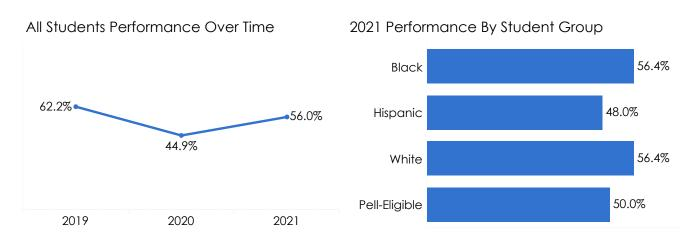


Persistence Measures

First-To-Second Year Retention Rate



Rate Of Students Earning At Least 24 Credits In Year One



Top Transfers From Community Colleges

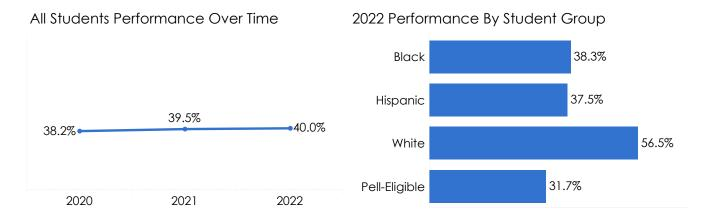
Nashville State	44.4%
Volunteer State	23.1%
Southwest	13.9%

Total Transfers: 108



Success Measures

Six-Year Completion Rate



Annual Wage One, Three, and Five Years After Completion

