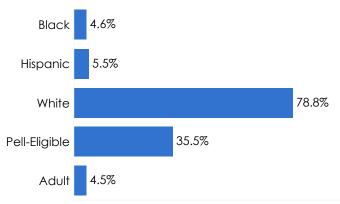




Total Undergraduate Headcount: 26,986



Top 3 Counties Enrolled

Knox	807
Williamson	485
Shelby	310

Key Takeaways



In Fall 2022, The University of Tennessee, Knoxville enrolled the lowest percentage of Pell-Eligible students of any Tennessee public four-year institution (35.5 percent).



The University of Tennessee, Knoxville had the highest first-to-second-year retention rate for the entering cohort of 2021 of any Tennessee public four-year institution (92.0 percent).



The University of Tennessee, Knoxville had the highest six-year graduation rate for the entering cohort of 2016 of any Tennessee public four-year institution (81.4 percent).

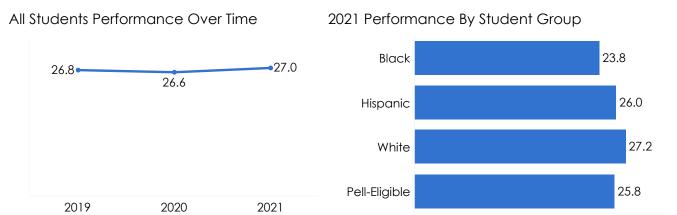


The University of Tennessee, Knoxville had the highest median annual wage five years post-graduation for Hispanic students in the class of 2017 of any Tennessee public four-year institution (\$66,600).

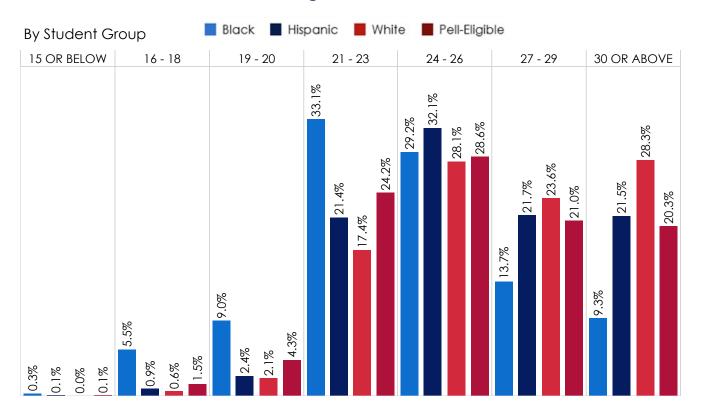


Preparation Measures

Average ACT Of Entering Students



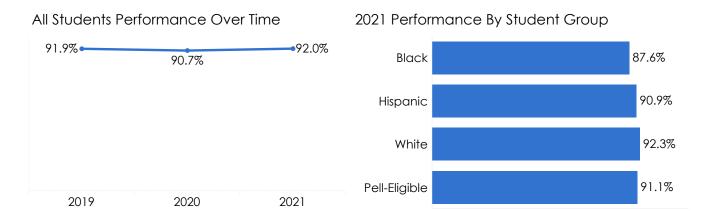
ACT Score Distribution Of Entering Students



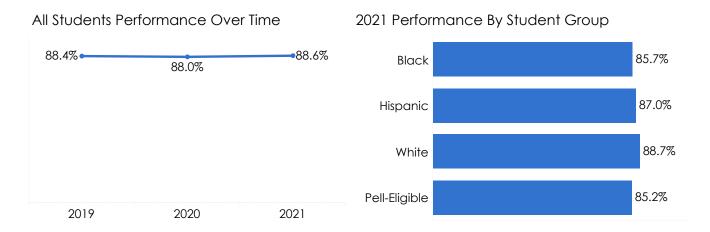


Persistence Measures

First-To-Second Year Retention Rate



Rate Of Students Earning At Least 24 Credits In Year One



Top Transfers From Community Colleges

Pellissippi State	57.8%
Walters State	11.2%
Roane State	6.7%

Total Transfers: 642

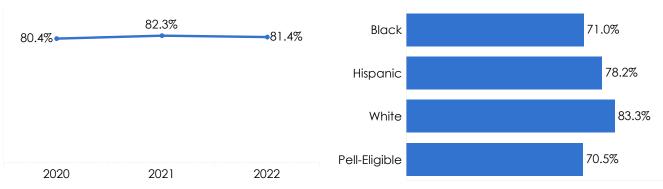


Success Measures

Six-Year Completion Rate



2022 Performance By Student Group



Annual Wage One, Three, and Five Years After Completion



Student Groups Five Years After Completion



